# Chapter 7. The CD-ROM

# J. Ferlay

#### Content

This CD-ROM contains:

- 1. The age-specific and summary tables that appeared in printed form in previous volumes of *Cancer Incidence in Five Continents*, in PDF format. To view these documents, you must have Adobe® Acrobat® Reader™ or any other program able to read *PDF* files. Various versions of the Reader (for PC or Mac) can be downloaded free from the Internet at: http://www.adobe.com/products/acrobat/.
- 2. The *tabulated* raw data (no individual records) used to produce the book. The data are stored in the traditional form of number of cases by sex, five-year age group and cancer. They are recorded in the 'data' folder of the CD as a text file, in two different formats: formatted text (PRN) and comma-separated value (CSV). They can be easily incorporated into statistical packages for further analysis. In addition, the CD-ROM includes the data for 'all races combined' for the registries published by ethnic group or race (such as US, California, San Francisco or Singapore). Note that an 'all races' data-set does not necessarily correspond to the pooling of its sub-groups. The layout of the data files together with the cancer and the registry dictionaries are recorded in the 'data' folder of the CD-ROM as text files.
- 3. Windows $^{TM}$ -based programs called CI5VIII and CI5VIII to analyse the data contained in the present and in the previous volume of the series.

See also Figure 7.1.

### Instructions

You may read or copy the data or *PDF* files onto your computer for your own use. However, the CD-ROM also includes an Internet-type application to allow easy access to the *PDF* tables:

- 1. Insert the disk in your CD-drive.
- 2. Open your preferred Internet browser (such as Internet Explorer or Netscape).
- 3. Use the 'open' menu option and select the e:\ci5v8.htm file (e being the letter that identifies your CD-ROM drive: change according to your own system).
- 4. Select the option you wish from the menu bar.

## The 'pdf' directory

The 'age-spec' folder contains the age-specific tables that were printed in previous volumes of *Cancer Incidence in Five Continents*.

The '4digit' folder contains age-standardized incidence rates (four-digit rubrics), by sex, for the following cancer sites:

C01-06	Mouth
C07-08	Salivary glands
C12-13	Hypopharynx
C15	Oesophagus
C16	Stomach
C18	Colon




Figure 7.1. Structure of the CD

C19-21	Rectum
C23-24	Gallbladder etc.
C30-31	Nose, sinuses etc.
C33-34	Trachea, bronchus and lung
C37-38	Other thoracic organs
C40	Bone of limbs
C41	Other bones
C43	Melanoma of skin
C46	Kaposi sarcoma
C47+C49	Connective and soft tissue
C57	Female genital organs
C70-72	Brain and central nervous system
C82-85, C96	Non-Hodgkin lymphoma
C81	Hodgkin disease
C91	Lymphoid leukaemia
C92-94	Myeloid leukaemia

The 'byhisto' folder contains summary tables showing the percentage distribution of microscopically verified cases by histological type (both sexes combined) for the following cancer sites (see Chapter 4):

C15	Oesophagus
C21	Anus
C22	Liver
C34	Lung
C40+C41	Bone
C53	Cervix uteri
C54	Corpus uteri
C56	Ovary
C62	Testis
C67	Bladder

C69 Eye
C70–72 Brain and central nervous system
C73 Thyroid
C81 Hodgkin disease
C91–94 Lymphoid and myeloid leukaemias

The 'bysite' folder contains summary tables showing the percentage distribution of microscopically verified cases by sites (both sexes combined) for the following histological groups (see Chapter 4):

Fibrosarcoma and liposarcoma Leiomyosarcoma Rhabdomyosarcoma Angiosarcoma Kaposi sarcoma Mesothelioma

Only cancer registries that provided data originally coded to ICD-O topography and morphology are included in the tables by site.

#### CI5VIII

The printed volume presents results in a fixed format and level of detail. With the present software users can examine the data with more flexibility and in greater detail than in the printed tables. The data are stored in the traditional form of number of cases by sex

and five year age groups. The standard three-character ICD-10 anatomical sites have been replaced by a set of 252 categories based on a combination of ICD-10 three-or four-character site codes and ICD-0-2 morphological groups (see Table 1). The user can also create his own groupings, both of registry populations, and of diagnostic units, which are then retained in the database.

There is considerable flexibility too in defining the items and ranges to be calculated, thus the usual summary rates (crude, cumulative, world and European age-standardized) can be calculated over any chosen age range. The software also performs some elementary statistical tests, e.g., for homogeneity, trend and significance of the ratio of age-specific rates from two populations.

Finally, the software has inbuilt graphic capabilities for displaying age-specific rates as line graphs and the summary rates as bar charts; both may be exported as bitmap or JPEG files to a suitable software for reproduction (Figure 7.2).

### System requirements

- A PC running Microsoft Windows™ 95/98/Me/NT/2000/XP
- Microsoft Windows™ NT/2000/XP recommended
- 3. 64 Mb of RAM recommended
- 4. 25 Mb hard-disk space required

#### Installation

Insert the disk in your CD-drive.

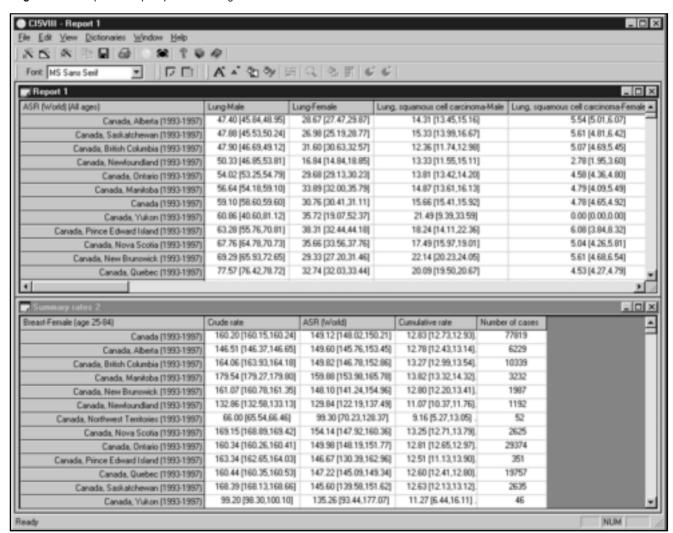
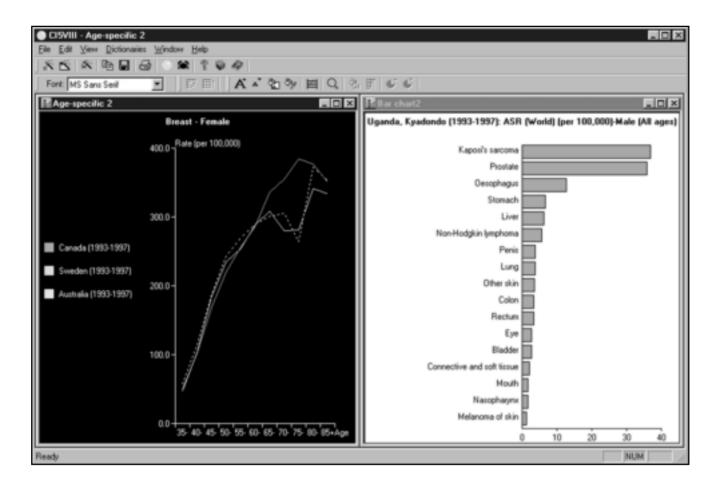
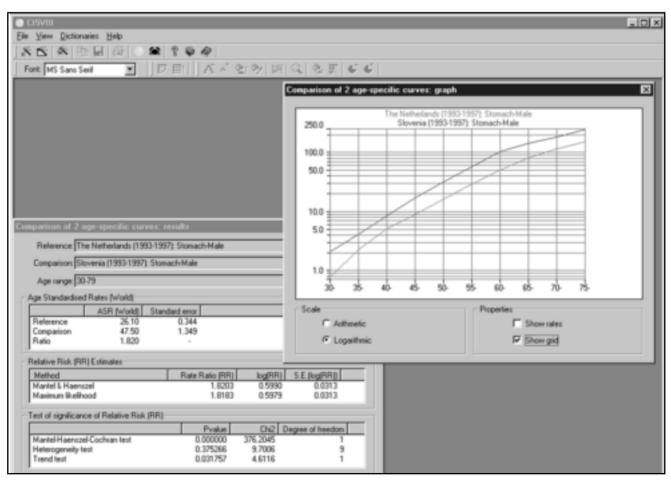


Figure 7.2. Examples of outputs produced using CI5VIII





- 2. Double-click the e:\ci5viii\setup.exe file (e being the letter that identifies your CD-ROM drive: change according to your own system).
- 3. Follow the instructions on the screen.

The installation procedure copies the program and all the necessary data files (so-called 'database') into a specific binary file so that *CI5VIII* can run without the CD-ROM.

### CI5VII

This version 2 of the *CI5VII* software (Ferlay *et al.*, 1997) contains the data published in *Cancer Incidence in Five Continents* Volume VII (Parkin *et al.*, 1997), with the data converted into ICD-10, so that the cancer dictionary is similar to that used in volume VIII (see above). *CI5VII* version 2 has the same Windows™ interface and capabilities as *CI5VIII*, but there are some differences in the databases between *CI5VIII* versions 1 and 2:

- 1. The list of cancer registries is not presented in the same order. In addition, some cancer registry groups (such as Singapore or Kuwait) have been added in version 2 to maintain consistency between *CI5VIII* and *CI5VIII*.
- 2. Data in Volume VII were published according to ICD-9. The cancer sites are now defined by the ICD-10 codes, so that some cancers (such as lung, kidney etc.) are not truly comparable. In addition, depending on the original coding system used in the cancer registries, some entities cannot be allocated:

- For those cancer registries providing morphological data coded to a system other than ICD-O, some morphological terms may not be available.
- Some ICD-10 sites, such as C64 (kidney) or C65 (renal pelvis), may not be available for those registries providing data coded originally to ICD-9 topography (three-digit only).
- 3. The errors detected after the publication of *Cancer Incidence* in *Five Continents* Vol. VII have been corrected in this version of *CI5VII*. These errors are indicated at the end of the present book.

The system requirements and the installation procedure are identical to those for CI5VIII.

### References

- Ferlay, J., Black, R.J., Whelan, S.L. & Parkin, D.M. (eds) (1997) CI5VII: Electronic Database of Cancer Incidence in Five Continents, Vol. VII (IARC CancerBase No. 2), Lyon, IARCPress
- Parkin, D.M., Whelan, S.L., Ferlay, J., Raymond, L., and Young, J., eds (1997) *Cancer Incidence in Five Continents, Vol. VII* (IARC Scientific Publications No. 143), Lyon, IARCPress

## Table 1. List of cancers available in the CI5VII and CI5VIII programs.

```
001 All sites (C00-97)
                                                           062
                                                                     Other carcinoma
002 All sites but skin (C00-97 but C44)
                                                           063
                                                                     Unspecified carcinoma
003 Oral cavity and pharynx (C00-14)
                                                                     Hepatoblastoma
                                                           064
004 Lip (C00)
                                                                     .
Haemagiosarcoma
                                                          065
005 Tongue (C01-02)
                                                                     Other sarcoma
                                                          066
006 Tongue, base of (C01)
                                                                     Other morphology
                                                          067
007 Tongue, other and unspecified parts (C02)
                                                          068
                                                                     Unspecified morphology
008 Mouth (C03-06)
                                                          069 Gallbladder (C23)
009 Mouth, gum (C03)
                                                          070 Other and unspecified parts of biliary tract (C24)
010 Mouth, floor of (C04)
                                                          071 Pancreas (C25)
011 Mouth, palate (C05)
                                                          072 Other and ill-defined digestive organs (C26)
012 Mouth, other and unspecified parts (C06)
                                                          073 Respiratory organs (C30-39)
                                                          074 Nasal cavity and middle ear (C30)
013 Salivary glands (C07-08)
014 Parotid gland (C07)
                                                          075 Accessory sinuses (C31)
015 Salivary glands, other and unspecified (C08)
                                                          076 Larynx (C32)
016 Tonsil (C09)
                                                          077 Trachea (C33)
017 Oropharynx (C10)
                                                          078 Lung (C34)
018 Nasopharynx (C11)
                                                          079
                                                                     Squamous cell carcinoma
019 Pyriform sinus (C12)
                                                          080
                                                                     Adenocarcinoma
020 Hypopharynx (C13)
                                                                     Small cell carcinoma
                                                          081
021 Pharynx unspecified (C14)
                                                                     Large and undifferentiated cell carcinoma
                                                          082
022 Digestive organs (C15-26)
                                                          083
                                                                     Other carcinoma
023 Oesophagus (C15)
                                                          084
                                                                     Unspecified carcinoma
024
          Squamous cell carcinoma
                                                          085
                                                                     Sarcoma
025
          Adenocarcinoma
                                                           086
                                                                     Other morphology
026
          Other specified carcinomas
                                                          087
                                                                     Unspecified morphology
027
          Unspecified carcinoma
                                                          088 Thymus (C37)
028
          Sarcoma
                                                          089 Heart, mediastinum and pleura (C38)
          Other specified morphology
                                                          090 Other and unspecified respiratory and intrathoracic
029
030
          Unspecified morphology
                                                               organs (C39)
          Upper third (C15.0,3)
031
                                                           091 Bone (C40-41)
032
          Middle third (C15.1,4)
                                                                     Osteosarcoma
                                                          092
          Lower third (C15.2,5)
033
                                                          093
                                                                     Chondrosarcoma
034
          Other and unspecified parts (C15.8-9)
                                                          094
                                                                     Ewing sarcoma
035 Stomach (C16)
                                                           095
                                                                     Fibrosarcoma
          Cardia (C16.0)
Fundus (C16.1)
                                                                     Other specified sarcomas
036
                                                           096
037
                                                           097
                                                                     Unspecified sarcoma
038
          Body (C16.2)
                                                          098
                                                                     Other specified morphology
          Pylorus and antrum (C16.3-4)
                                                                     Unspecified morphology
039
                                                          099
          Other and unspecified parts (C16.5-9)
                                                           100 Bone of limbs (C40)
040
041 Small intestine (C17)
                                                          101 Other bones (C41)
042 Colon (C18)
                                                           102 Skin (C43-44)
          Right (C18.0-2)
                                                           103 Melanoma of skin (C43)
043
          Transverse and flexures (C18.3-5)
                                                                     Head (C43.0-4)
044
                                                           104
                                                                     Trunk (C43.5)
045
          Descending (C18.6)
                                                           105
          Sigmoid (C18.7)
046
                                                           106
                                                                     Upper limb (C43.6)
047
          Other and unspecified parts (C18.8-9)
                                                           107
                                                                     Lower limb (C43.7)
048 Rectosigmoid junction (C19)
                                                           108
                                                                     Other and unspecified (C43.8-9)
049 Rectum (C20)
                                                          109 Other skin (C44)
                                                          110 Mesothelial and soft tissues (C45-49)
050 Anus (C21)
051
          Squamous cell carcinoma
                                                          111 Mesothelioma (C45)
          Basaloid and cloacogenic carcinomas
052
                                                          112 Kaposi sarcoma (C46)
                                                           113 Peripheral nerves (C47)
          Adenocarcinoma
053
          Other carcinoma
                                                           114 Peritoneum and retroperitoneum (C48)
054
055
          Unspecified carcinoma
                                                          115 Connective and soft tissue (C49)
          Melanoma
                                                          116 Breast (C50)
056
          Other morphology
                                                          117 Female genital organs (C51-58)
057
          Unspecified morphology
                                                          118 Vulva (C51)
058
059 Liver (C22)
                                                           119 Vagina (C52)
          Hepatocellular carcinoma
                                                           120 Cervix uteri (C53)
060
          Cholangiocarcinoma
                                                                     Squamous cell carcinoma
061
```

#### Table 1 (Contd). List of cancers available in the CI5VII and CI5VIII programs. Adenocarcinoma 122 182 Other carcinoma 123 Other carcinoma 183 Unspecified carcinoma 124 Unspecified carcinoma 184 Sarcoma 125 Sarcoma Other morphology 185 126 Other morphology Unspecified morphology 186 Unspecified morphology 187 Brain, central nervous system (C70-72) 127 128 Corpus uteri (C54) 188 Astrocytic tumours 129 Adenocarcinoma 189 Oligodendroglial tumours and mixed gliomas 130 Other carcinoma Ependymal tumours 190 131 Unspecified carcinoma 191 Gliomas of uncertain origin 132 Sarcoma Medulloblastoma 192 133 Other morphology Other embryonal tumours 193 134 Unspecified morphology 194 Choroid plexus tumours 135 Uterus unspecified (C55) 195 Neuronal and mixed neuronal-glial tumours 136 Ovary (C56) Cranial nerves tumours 196 Serous carcinoma 137 197 Meningioma 138 Mucinous carcinoma 198 Soft tissue tumours 139 Endometrioid carcinoma 199 Melanoma 140 Clear cell carcinoma 200 Germinoma 141 Adenocarcinoma 201 Other germ cell tumours 142 Other carcinoma Other specified morphology 202 143 Unspecified carcinoma 203 Unspecified morphology Sex cord-stromal tumour 144 204 Meninges (C70) 145 Germ cell tumour 205 Brain (C71) 146 Other morphology 206 Other parts of central nervous system (C72) Unspecifeid morphology 147 Spinal cord, cauda equina (C72.0,1) 207 148 Other female genital organs (C57) 208 Cranial nerves (C72.2-5) 149 Fallopian tube (C57.0) 209 Nervous system, NOS (C72.8-9) Other and unspecified female genital organs 210 Thyroid and other endocrine glands (C73-75) 150 (C57.1-9)211 Thyroid (C73) 151 Placenta (C58) 212 Follicular carcinoma 152 Male genital organs (C60-63) 213 Papillary carcinoma Medullary carcinoma 153 Penis (C60) 214 154 Prostate (C61) 215 Anaplastic carcinoma 155 Testis (C62) Other carcinoma 216 Unspecified carcinoma 156 Seminoma 217 157 Embryonal carcinoma 218 Sarcoma Other morphology 158 Teratoma 219 Unspecified morphology 159 Choriocarcinoma 221 Adrenal gland (C74) 160 Other morphology Unspecified morphology 222 Other endocrine (C75) 161 162 Other male genital organs (C63) 223 Lymphoid tissues (C81-96) 163 Urinary tract (C64-68) 224 Non-Hodgkin lymphoma (C82-85,C96) 164 Kidney (C64) 225 Burkitt lymphoma (C83.7) 165 Renal pelvis (C65) 226 Mycosis fungoides (C84.0) Other and unspecified non-Hodgkin lymphoma 166 Ureter (C66) 227 (C82,C83.0-6,8-9,C84.1-5,C85,C96) 167 Bladder (C67) 168 Squamous cell carcinoma 228 Hodgkin disease (C81) Lymphocytic predominance (C81.0) 169 Transitional cell carcinoma 229 Nodular sclerosis (C81.1) 170 Adenocarcinoma 230 Mixed cellularity (C81.2) 171 Other carcinoma 231 Unspecified carcinoma 232 Lymphocytic depletion (C81.3) 172 Other and unspecified type (C81.7.9) 173 Sarcoma 233 234 Immunoproliferative disease (C88) 174 Other morphology Unspecified morphology 235 Multiple myeloma (C90) 175 176 Other urinary organs (C68) 236 Leukaemia (C91-95) 177 Eye, brain and central nervous system (C69-72) 237 Lymphoid leukaemia (C91) Acute (C91.0) 178 Eye (C69) 238 Retinoblastoma 239 Chronic (C91.1) 179 Other specified (C91.2-7) 240 180 Melanoma 241 Unspecified (C91.9) 181 Squamous cell carcinoma

# Table 1 (Contd). List of cancers available in the CI5VII and CI5VIII programs.

242 Myeloid leukaemia (C92–94)
243 Acute (C92.0, C93.0, C94.0,C94.2,C94.4–5)
244 Chronic (C92.1, C93.1, C94.1)
245 Other (C92.2–7, C93.2–7,C94.3,C94.7)
246 Unspecified (C92.9, C93.9)

247 Leukaemia, cell unspecified (C95)

Acute (C95.0) Chronic (C95.1) Other (C95.2–7) Unspecified (C95.9) 248 249 250 251

252 Other and unspecified cancers