# © IARC/Karen Müller

# SECTION OF NUTRITION AND METABOLISM (NME)

**Section head** Dr Marc Gunter Dr Isabelle Romieu (until January 2016)

### **Biomarkers Group (BMA)**

**Group head** Dr Augustin Scalbert

Scientists

Dr Laure Dossus Dr Pekka Keski-Rahkonen Dr Sabina Rinaldi

Visiting scientist Dr Joseph Rothwell

Research assistants Mr David Achaintre Ms Viktoria Knaze Ms Vanessa Neveu Ms Geneviève Nicolas Ms Béatrice Vozar

Laboratory technicians Ms Audrey Brunet Manquat Ms Siham El Manssouri Ms Audrey Gicquiau Ms Anne-Sophie Navionis Ms Nivonirina Robinot

Secretariat Ms Karine Racinoux Ms Karina Zaluski (until December 2016)

Postdoctoral fellows Dr William Cheung (until September 2016) Dr Mathilde His Dr Pekka Keski-Rahkonen (until January 2016) Dr Agneta Kiss Dr Parinya Panuwet (until April 2016) Students Ms Manon Cairat Ms Mélisande Nardy (until August 2017) Mr Roland Wedekind

Dietary Exposure Assessment Group (DEX) until June 2016

**Group head** Dr Nadia Slimani

Scientists Dr Heinz Freisling Dr Inge Huybrechts

Visiting scientist Dr Francis Zotor

**Database managers** Ms Corinne Casagrande Dr Aurélie Moskal

**Technical assistants** Ms Viktoria Knaze Ms Geneviève Nicolas

Secretariat Ms Karina Zaluski

Postdoctoral fellows Dr Elom Aglago Dr Silvia Bel-Serrat (until April 2016) Dr Amy Mullee Dr Hwayoung Noh

Students Ms Raquel Aparicio Ugarriza Ms Alessandra Campese Ms Aoibheann Dunne (until May 2016)

**Trainee** Ms Silvia Pisanu Nutritional Epidemiology Group (NEP)

**Group head** Dr Marc Gunter Dr Isabelle Romieu (until January 2016)

Scientists Dr Véronique

Dr Véronique Chajès Dr Laure Dossus (until April 2016) Dr Pietro Ferrari (until June 2016) Dr Inge Huybrechts Dr Mazda Jenab Dr Neil Murphy Dr Nadia Slimani (until September 2017) Dr Magdalena Stepien

Senior visiting scientists

Dr Isabelle Romieu (until December 2017) Dr Duncan Thomas (until June 2016)

Visiting scientists Dr Claudia Almeida (until April 2017) Dr Agnès Fournier Dr Cristian Ricci (until June 2016) Dr Wanghong Xu (until June 2016)

Database managers Ms Carine Biessy (until June 2016) Mr Bertrand Hemon (until June 2016)

Secretariat Ms Nadia Akel Ms Cécile Le Duc (until June 2016) Ms Tracy Lignini

Postdoctoral fellows Dr Elom Aglago Dr Marion Carayol (until June 2016) Dr Kuanrong Li (until June 2016) Dr Marco Matejcic (until December 2016) Dr Amy Mullee (until May 2017) Dr Tess Pallister

### **Students**

Ms Charlotte Angel (until September 2016) Ms Sylvie Anné (until April 2017) Ms Raquel Aparicio Ugarriza (until August 2016) Ms Nada Assi (until June 2016) Ms Alexandra Biette (until July 2017) Ms Alessandra Campese (until September 2016) Ms Myrto Dimakopoulou Ms Nena Karavasiloglou (until July 2017) Mr Daniel Kipnis (until June 2016) Ms Katerina Mane Ms Michèle Matta (until July 2016) Ms Rachel McMurray Ms Adriana Monge Urrea (until January 2016) Ms Coralie Morel (until June 2016) Ma Agata Muzsik (until April 2017) Ms Flavie Perrier (until June 2016) Dr Mohammad Sedig Sahrai Ms Lisa Thys (until April 2017) Ms Heleen Van Puyvelde (until April 2017) Ms Rachel Wasson (until May 2017) Ms Sahar Yammine

### Trainees

Ms Silvia Pisanu (until August 2016) Ms Caitriona Tyndall (until January 2017)

Nutritional Methodology and Biostatistics Group (NMB) from July 2016

Group head Dr Pietro Ferrari

Scientist Dr Heinz Freisling

Visiting scientist Dr Cristian Ricci (until September 2016)

### **Research assistants**

Ms Carine Biessy Ms Corinne Casagrande Mr Bertrand Hemon Dr Aurélie Moskal

### Secretariat Ms Karina Zaluski

### Postdoctoral fellows

Dr Nada Assi Dr Kuanrong Li (until July 2017) Dr Hwayoung Noh Dr Marta Pittavino (until August 2017) Dr Laura Trijsburg

#### Students

Ms Nada Assi (until October 2017) Ms Pauline Bazelle (until July 2017) Ms Reynalda Cordova (until October 2016) Ms Lola Etiévant (until September 2017) Ms Yiqin Gao (until August 2017) Mr Tristan Jaouen (until August 2017) Mr Daniel Kipnis (until July 2016) Ms Behnaz Mojaverian (until October 2016) Ms Sabine Naudin Ms Flavie Perrier

#### Trainees

Ms Verónica Dávila Batista (until July 2017) Ms Nazlisadat Seyed Khoei (until August 2017)

The Section of Nutrition and Metabolism (NME) comprises the Biomarkers Group (BMA), the Nutritional Epidemiology Group (NEP), and the Nutritional Methodology and Biostatistics Group (NMB). The Section combines large-scale population-based studies with laboratory and biostatistical expertise to identify causal links between nutrition, metabolic factors, and cancer. The goal of NME is to provide robust evidence on the role of nutrition in cancer development that can translate to clinical interventions and public health policy.

After the retirement of Dr Isabelle Romieu and the arrival of Dr Marc Gunter in February 2016, the Section was reorganized to align with its new research priorities. Greater emphasis has been placed on conducting molecular research that integrates omics data, including metabolomics, hormone measurements, genomics, and epigenomics within population-based cohorts in Europe as well as in low- and middle-income countries. NME also benefits from extensive international collaborations and leads projects in international consortia comprising millions of study participants. Major research themes within the Section include understanding the biological basis for the link between obesity, metabolic dysfunction, and cancer; identifying nutritional biomarkers and metabolic fingerprints of diet through interventions and observational studies and studying their relationship with cancer; and studies on multimorbidity that identify common pathways underlying the development of cancer, diabetes, and cardiovascular disease.

### BIOMARKERS GROUP (BMA)

### BIOMARKERS OF MEAT CONSUMPTION

A human intervention study was conducted in collaboration with Imperial College London and University College Dublin to identify biomarkers of meat and fish intake using a metabolomic approach based on high-resolution mass spectrometry (Cheung et al., 2017). Several compounds detected in urine or blood were found to be highly specific for intake of chicken (3-methylhistidine and anserine), fish (trimethylamine-*N*oxide), and red meat (acylcarnitines and carnosine). These markers were also found to accurately predict intake of the same foods in 475 subjects from the European Prospective Investigation into Cancer and Nutrition (EPIC) crosssectional study (Figure 1).

### Exposome-Explorer

Exposome-Explorer, a new database on biomarkers of exposure to environmental risk factors, was developed and is available in the public domain (Figure 2) (Neveu et al., 2017). This database contains detailed information collected from peer-reviewed publications on the nature of 692 dietary and pollutant biomarkers, more than 10 000 concentration values in various populations, and data on correlations with food intake and on biological reproducibility over time. This database also enables the comparison of the performance of biomarkers of exposure for various dietary factors - information that can be used to define panels of biomarkers for dietary-wide association studies on cancer

## BIOMARKERS OF MAMMOGRAPHIC DENSITY

Associations between circulating leptin and adiponectin and mammographic density were evaluated in Mexican premenopausal women from the large Mexican Teachers' Cohort. Leptin and Figure 1. Correlation heat map of the 18 biomarkers associated with meat and fish intake in the European Prospective Investigation into Cancer and Nutrition (EPIC) cross-sectional study. The size and colour of the circles indicate the magnitude of correlation between biomarkers. Reproduced with permission from Cheung et al. (2017).

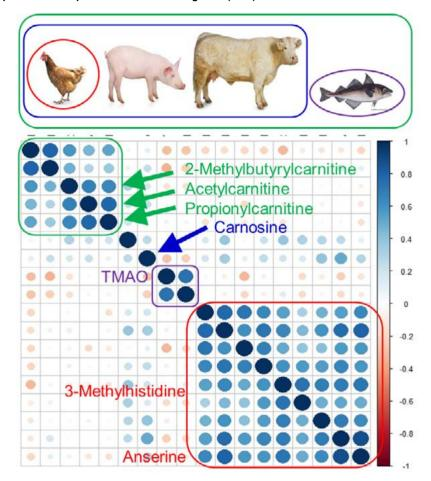


Figure 2. Screenshot of the homepage of the Exposome-Explorer website (http://exposome-explorer.iarc.fr/).



adiponectin are adipose tissue-derived cytokines that regulate cell proliferation and apoptosis. Variation in circulating levels of these cytokines has been linked to breast cancer development, but few studies have assessed their association with mammographic density - a marker for breast cancer risk. In this study, high leptin levels and the leptin/adiponectin ratio were found to be significantly associated with lower mammographic density in premenopausal women. These

findings may shed light on potential mechanisms linking adiposity to lower risk of breast cancer in premenopausal women

### THYROID CANCER STUDIES

One focus of BMA is exploring the etiology of thyroid cancer, which is the most common endocrine malignancy worldwide. Following on from a series of studies that examined hormonal factors. in relation to thyroid cancer risk in EPIC, BMA explored the association between various dietary factors and thyroid cancer development. No significant associations were observed for fish consumption overall or for any specific type of fish, or for fruits and vegetables; however, a positive borderline trend with intake of fruit juice was observed, possibly related to its high sugar content (Zamora-Ros et al., 2017a).

# DIETARY EXPOSURE ASSESSMENT GROUP (DEX)

### UNTIL JUNE 2016

### GLOBAL NUTRITION SURVEILLANCE INITIATIVE

The Dietary Exposure Assessment Group (DEX) launched the Global Nutrition Surveillance initiative (Globo-Diet) to support the collection of standardized dietary data worldwide for surveillance and research for prevention of cancer and other noncommunicable diseases. Seven European countries have already implemented GloboDiet in their national surveys, and the concept was subsequently expanded to

other regions worldwide. Brazilian and Mexican versions of GloboDiet have been advanced or completed (Bel-Serrat et al., 2017) for local implementation, for example in the Brazilian Longitudinal Study of Adult Health (ELSA) cohort. For Africa, preparatory work has enabled the evaluation of the specific needs and constraints in applying GloboDiet in this region (Aglago et al., 2017a) and the proposal of new approaches for optimizing its implementation across Africa. IARC continues to support where possible the transfer of the GloboDiet methodology to interested users at the national level.

In addition, DEX pursued a series of activities on the compilation of new international nutrient databases (Nicolas et al., 2016), meal pattern analyses, and new approaches for analysing nutrient patterns and their association with cancer and its risk factors (Freisling et al., 2016; Moskal et al., 2016), in close collaboration with the other Groups in NME.

### NUTRITIONAL EPIDEMIOLOGY GROUP (NEP)

### FATTY ACID METABOLISM AND BREAST CANCER

In a case-control study nested within EPIC, 60 plasma phospholipid fatty acids were measured by gas chromatography in 2982 incident breast cancer case-control pairs. Levels of palmitoleic acid were positively associated with risk of breast cancer, and higher levels of industrial trans-fatty acids were specifically associated with estrogen receptor

(ER)-negative breast tumours. These findings suggest that increased de novo lipogenesis, acting through increased synthesis of palmitoleic acid, could be a relevant metabolic pathway for breast tumorigenesis (Chajès et al., 2017).

### METABOLICALLY DEFINED BODY SIZE PHENOTYPES AND COLORECTAL CANCER

Obesity is a metabolically heterogeneous condition, and although metabolic abnormalities such as hyperinsulinaemia are common in obesity, not all obese individuals exhibit elevated insulin levels. Furthermore, a subset of individuals of normal weight are hyperinsulinaemic. In a nested case-control study within EPIC comprising 750 case-control pairs, we found that lean individuals with elevated insulin levels were at equivalent elevated risk of colorectal cancer as their obese hyperinsulinaemic counterparts. Conversely, metabolically healthy obese

individuals did not have excess risk of colorectal cancer (Figure 3). These findings suggest that metabolic health defined by insulin sensitivity may be an important and etiologically relevant phenotype for colorectal cancer, rather than obesity per se (Murphy et al., 2016a).

### COFFEE DRINKING AND MORTALITY

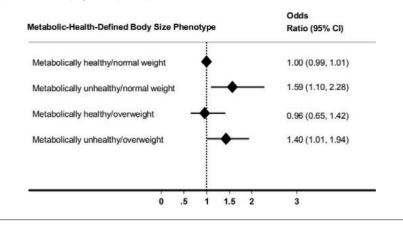
The association of coffee drinking with cause-specific mortality was investigated in EPIC, where 41 693 deaths have occurred following a mean follow-up of 16 years. Compared with non-consumers, consumers in the highest guartile of coffee consumption experienced lowall-cause mortality: 12% lower er for men, and 8% lower for women. Inverse associations were particularly pronounced for digestive disease and cardiovascular mortality. Coffee consumption was also associated with a healthier liver enzyme profile, defined by lower serum alkaline phosphatase, alanine transaminase, and aspartate transaminase, lower C-reactive protein, and better glucose control (Gunter et al., 2017).

### METABOLOMICS AND LIVER CANCER

Our previous research has shown that unhealthy lifestyle exposures have a diverse range of metabolic consequences. To explore these in more detail, in collaboration with BMA, we applied mass spectrometry-based metabolomics to pre-diagnostic blood samples taken from hepatocellular cancer cases and matched controls. Our findings show that development of hepatocellular cancer is associated with liver dysfunction, marked alterations in amino acid levels, and alterations in bile acid and bilirubin metabolism (Figure 4) (Stepien et al., 2016a, 2016b).

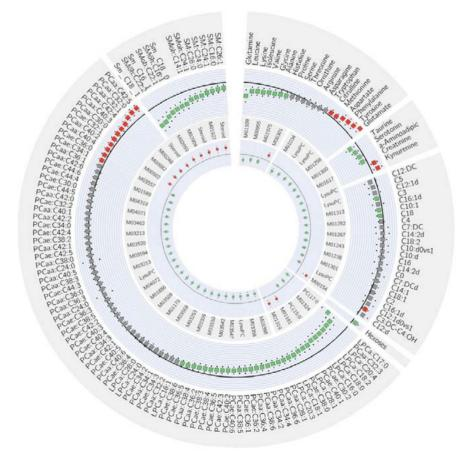
### MICROBIAL EXPOSURES AND COLORECTAL CANCER

Within a prospective analysis in EPIC, we showed that unhealthy lifestyle exposures can alter gut barrier function, allowing leakage of toxic bacterial Figure 3. Association of metabolically defined body size subtypes with risk of colorectal cancer in the European Prospective Investigation into Cancer and Nutrition (EPIC). Figure compiled from Murphy et al. (2016a).



metabolites into the systemic circulation, and possibly even bacterial translocation (Kong et al., 2016). In a follow-up study in the same population, we observed statistically significant higher levels of circulating antibodies to Streptococcus gallolyticus subspecies gallolyticus (SGG), a commensal bacterium that can induce infective endocarditis and can directly colonize colorectal tissue.

Figure 4. Metabolites linked to higher (red) or lower (green) risk of hepatocellular carcinoma. Figure compiled from Stepien et al. (2016a).



Studies of breast cancer in low- and middle-income countries

Together with BMA, NEP coordinates three new studies on breast cancer in low- and middle-income countries, specifically in Morocco (Determinants of Breast Cancer in Morocco; <u>EDSMAR</u>), South Africa (South Africa Breast Cancer; <u>SABC</u>), and Latin America (Molecular Subtypes of Premenopausal Breast Cancer in Latin American Women; <u>PRECAMA</u>).

Within these studies, the recruitment of cases and matched controls is complete or ongoing. Questionnaire data are being collected, as well as blood and tumour tissue and, for EDSMAR, urine, stool samples, and adipose tissue.

Preliminary analyses in PRECAMA have revealed associations of breast cancer with reproductive factors concordant with data from other regions and an inverse association between adiposity measures and breast cancer. Tumour mutation analyses are currently under way, in collaboration with MMB.

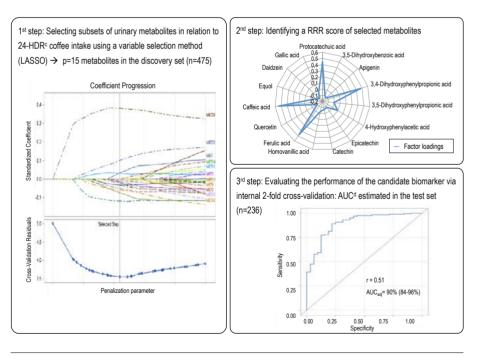
# NUTRITIONAL METHODOLOGY AND BIOSTATISTICS GROUP (NMB) FROM JULY 2016

### Alcohol and cancer

The Nutritional Methodology and Biostatistics Group (NMB) coordinates a large pooled analysis within the National Cancer Institute (NCI) Cohort Consortium, including data from 36 cohort studies and more than 2.7 million participants to comprehensively investigate the role of alcohol consumption and drinking patterns on risk of cancer. A systematic review of current epidemiological evidence on the relationship between alcohol intake and risk of oesophageal cancer was conducted, evaluating putative mechanisms and genetic susceptibility markers (Matejcic et al., 2017a). Furthermore, a study in EPIC including 1802 cases of urothelial cell carcinoma showed that baseline and lifetime intakes of alcohol were not associated with risk of urothelial cell carcinoma (Botteri et al., 2017). An analysis investigating the interaction between dietary fibre and alcohol intake in EPIC showed that high fibre intake can potentially mitigate the positive association of alcohol intake with risk of breast cancer (Romieu et al., 2017a).

### $S{\rm tatistical\ methodology}$

A novel algorithm combining dimension reduction and variable selection methods was developed to identify Figure 5. A novel algorithm combining variable selection (least absolute shrinkage and selection operator [LASSO]) with dimension reduction (reduced rank regression [RRR]) to identify urinary polyphenol metabolite patterns. 24-HDR, 24-hour dietary recall; AUC, area under the curve. Figure compiled from Noh et al. (2017).



urinary polyphenol metabolite patterns through the application of the least absolute shrinkage and selection operator (LASSO) and reduced rank regression (RRR) (Figure 5) (Noh et al., 2017). An analytical framework to model the "meeting-in-the-middle" principle demonstrated the utility of modelling metabolite profiles compared with questionnaire-based data in relating a healthy lifestyle index score to risk of hepatocellular carcinoma. Study design and statistical considerations to evaluate the validity of dietary biomarkers were extensively described and discussed (Ferrari, 2017). The estimation of specific quantiles of the distribution of laboratory data is greatly hindered by

56

the presence of observations below the limit of detection, leading to leftcensored data. Two different modelaveraged quantile estimators derived from semi-nonparametric extensions of the log-normal distribution were defined and compared through simulations and then illustrated using data on cadmium concentration in food products (Nysen et al., 2016).

# OBESITY, DIETARY PATTERNS, AND CANCER

In a treelet transform analysis, which combines features for dimension reduction with a clustering technique for individual nutrients, a treelet transform component reflecting plant-based nutrients was inversely associated with breast cancer risk (Assi et al., 2016). The healthy lifestyle index score – reflecting smoking, alcohol consumption, physical activity, body mass index, and healthy diet – was related to the risk of cancer, overall and by major subgroups (McKenzie et al., 2016b). A comparison of different measurements of adiposity was shown to predict risk of obesity-related cancer in older adults in a similar manner (Freisling et al., 2017).